C400F-TMTM

Base Product

CNT-400-FR CNT® Jumper with interface types TNC Male and TNC Male variable length

Product Classification

Product Type		Braided cable assembly
Product Brand		CNT®
Product Series		CNT-400
General Specifications		
Attachment, Connector A		Factory attached
Attachment, Connector B		Factory attached
Body Style, Connector A		Straight
Body Style, Connector B		Straight
Cable Family		CNT-400
Interface, Connector A		TNC Male
Interface, Connector B		TNC Male
Specification Sheet Revision Level		A
Variable Length		For custom lengths, contact your local ANDREW representative
Dimensions		
Length		0 m 0 ft
Nominal Size		0.400 in
VSWR/Return Loss		
Frequency Band	VSWR	Return Loss (dB)

15

Jumper Assembly Sample Label

1.433

700-3000 MHz

Page 1 of 13



C400F-TMTM



Included Products

400BPTM-C	-	TNC Male for CNT-400 braided cable
400BPTM-C-CR	_	TNC Male for CNT-400 braided cable
CNT-400-FR	_	CNT-400-FR, CNT® 50 Ohm Braided Coaxial Cable, black non-halogenated, fire retardant
		polyolefin jacket, Dca s2 d2 Compliant

Page 2 of 13



400BPTM-C



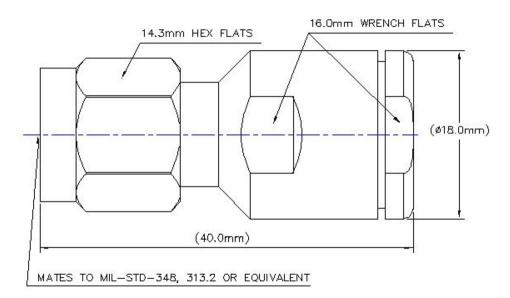
TNC Male for CNT-400 braided cable

Product Classification	
Product Type	Braided cable connector
Product Brand	CNT® ConQuest®
General Specifications	
Body Style	Straight
Inner Contact Attachment Method	Captivated
Inner Contact Plating	Gold
Interface	TNC Male
Outer Contact Attachment Method	Clamp
Outer Contact Plating	Trimetal
Dimensions	
Length	41.24 mm 1.624 in
Diameter	18 mm 0.709 in
Nominal Size	0.405 in

Page 3 of 13



Outline Drawing



Electrical Specifications

Insertion Loss, typical	0.05 dB
Cable Impedance	50 ohm
Connector Impedance	50 ohm
dc Test Voltage	1500 V
Inner Contact Resistance, maximum	1.5 mOhm
Insulation Resistance, minimum	5000 MOhm
Operating Frequency Band	0 – 6000 MHz
Outer Contact Resistance, maximum	0.4 mOhm
Peak Power, maximum	5 kW
RF Operating Voltage, maximum (vrms)	500 V

VSWR/Return Loss

Frequency Band	VSWR	Return Loss (dB)
0–3000 MHz	1.046	32.96
3000–6000 MHz	1.18	22

Mechanical Specifications

Page 4 of 13



400BPTM-C

Connector Retention Tensile Force	330 N 74.187 lbf
Connector Retention Torque	0.56 N-m 4.956 in lb
Coupling Nut Proof Torque	1.7 N-m 15.046 in lb
Coupling Nut Proof Torque Method	IEC 61169-17:9.3.6
Coupling Nut Retention Force	445 N 100.04 lbf
Coupling Nut Retention Force Method	IEC 61169-17:9.3.11
Interface Durability	500 cycles
Interface Durability Method	IEC 61169-17:9.5
Mechanical Shock Test Method	IEC 60068-2-27

Environmental Specifications

-40 °C to +85 °C (-40 °F to +185 °F)
-65 °C to +125 °C (-85 °F to +257 °F)
20 °C 68 °F
40 °C 104 °F
100 °C 212 °F
IEC 60068-1
IEC 60068-2-11
IEC 60068-2-3
1 m
Mated
IEC 60529:2001, IP68
IEC 60068-2-14
IEC 60068-2-6

Packaging and Weights

Weight, net

41.85 g | 0.092 lb

Regulatory Compliance/Certifications

Agency	Classification
CHINA-ROHS	Below maximum concentration value
ISO 9001:2015	Designed, manufactured and/or distributed under this quality management system
REACH-SVHC	Compliant as per SVHC revision on www.andrew.com/ProductCompliance

Page 5 of 13

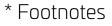


400BPTM-C

ROHS

UK-ROHS

Compliant Compliant



Immersion Depth

Immersion at specified depth for 24 hours

Page 6 of 13





Product Classification

Product Type	Braided cable connector
Product Brand	CNT® ConQuest®
General Specifications	
Body Style	Straight
Inner Contact Attachment Method	Captivated
Inner Contact Plating	Silver
Interface	TNC Male
Outer Contact Attachment Method	Crimp
Outer Contact Plating	Trimetal
Dimensions	
Length	40.74 mm 1.604 in
Diameter	16 mm 0.63 in
Nominal Size	0.405 in

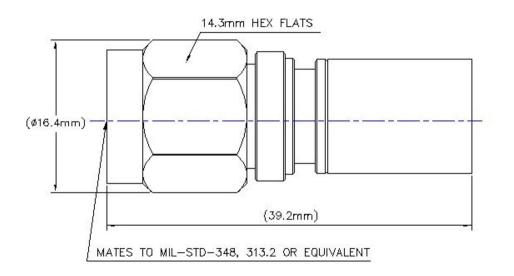
TNC Male for CNT-400 braided cable

ANDREW
an Amphenol company

©2025 ANDREW, an Amphenol company. All rights reserved. Amphenol and ANDREW are registered trademarks of Amphenol and/or its affiliates in the U.S. and other countries. All product names, trademarks and registered trademarks are property of their respective owners. Revised: March 12, 2025

Page 7 of 13

Outline Drawing



Electrical Specifications

Insertion Loss, typical	0.05 dB
Cable Impedance	50 ohm
Connector Impedance	50 ohm
dc Test Voltage	1500 V
Inner Contact Resistance, maximum	1.5 mOhm
Insulation Resistance, minimum	5000 MOhm
Operating Frequency Band	0 – 6000 MHz
Outer Contact Resistance, maximum	0.4 mOhm
Peak Power, maximum	5 kW
RF Operating Voltage, maximum (vrms)	500 V

VSWR/Return Loss

Frequency Band	VSWR	Return Loss (dB)
0–3000 MHz	1.046	32.96
3000–6000 MHz	1.18	22

Mechanical Specifications

Page 8 of 13



Connector Retention Tensile Force	330 N 74.187 lbf
Connector Retention Torque	0.56 N-m 4.956 in lb
Coupling Nut Proof Torque	1.7 N-m 15.046 in lb
Coupling Nut Proof Torque Method	IEC 61169-17:9.3.6
Coupling Nut Retention Force	445 N 100.04 lbf
Coupling Nut Retention Force Method	IEC 61169-17:9.3.11
Interface Durability	500 cycles
Interface Durability Method	IEC 61169-17:17
Mechanical Shock Test Method	IEC 60068-2-27

Environmental Specifications

Operating Temperature	-40 °C to +85 °C (-40 °F to +185 °F)
Storage Temperature	-65 °C to +125 °C (-85 °F to +257 °F)
Attenuation, Ambient Temperature	20 °C 68 °F
Average Power, Ambient Temperature	40 °C 104 °F
Average Power, Inner Conductor Temperature	100 °C 212 °F
Climatic Sequence Test Method	IEC 60068-1
Corrosion Test Method	IEC 60068-2-11
Damp Heat Steady State Test Method	IEC 60068-2-3
Thermal Shock Test Method	IEC 60068-2-14
Vibration Test Method	IEC 60068-2-6
Water Jetting Test Mating	Mated
Water Jetting Test Method	IEC 60529:2001, IP65

Packaging and Weights

Weight, net

21.52 g | 0.047 lb

Regulatory Compliance/Certifications

Agency	Classification
CHINA-ROHS	Below maximum concentration value
ISO 9001:2015	Designed, manufactured and/or distributed under this quality management system
REACH-SVHC	Compliant as per SVHC revision on www.andrew.com/ProductCompliance
ROHS	Compliant
UK-ROHS	Compliant

Page 9 of 13





* Footnotes

Insertion Loss, typical 0.05√⁻freq (GHz) (not applicable for elliptical waveguide)

Page 10 of 13



CNT-400-FR



CNT-400-FR, CNT® 50 Ohm Braided Coaxial Cable, black nonhalogenated, fire retardant polyolefin jacket, Dca s2 d2 Compliant

Product Classification

Product Type	Braided coaxial cable
Product Brand	CNT®
Product Series	CNT-400
General Specifications	
Braid Coverage	90 %
Cable Type	CNT-400
Jacket Color	Black
Dimensions	
Diameter Over Dielectric	7.24 mm 0.285 in
Diameter Over Jacket	10.29 mm 0.405 in
Diameter Over Tape	7.391 mm 0.291 in
Inner Conductor OD	2.74 mm 0.108 in
Outer Conductor OD	8.08 mm 0.318 in
Nominal Size	0.400 in
Electrical Specifications	
Cable Impedance	50 ohm
Capacitance	78 pF/m 23.774 pF/ft
dc Resistance, Inner Conductor	4.49 ohms/km 1.369 ohms/kft
dc Resistance, Outer Conductor	5.61 ohms/km 1.71 ohms/kft
dc Test Voltage	2500 V
Jacket Spark Test Voltage (rms)	4000 V
Maximum Frequency	16.2 GHz
Operating Frequency Band	30 – 6000 MHz
Peak Power	16 kW

Page 11 of 13



CNT-400-FR

Shielding Effectiveness	90 dB
Velocity	85 %
Material Specifications	
Braid Material	Tinned copper
Dielectric Material	Foam PE
Jacket Material	Non-halogenated, fire retardant polyolefin
Inner Conductor Material	Copper-clad aluminum wire
Shield Tape Material	Aluminum
Mechanical Specifications	
Minimum Bend Radius, single Bend	25.4 mm 1 in
Tensile Strength	73 kg 160.937 lb
Bending Moment	0.7 N-m 6.196 in lb
Flat Plate Crush Strength	0.7 kg/mm 39.198 lb/in
Environmental Specifications	
Installation temperature	-40 °C to +60 °C (-40 °F to +140 °F)
Operating Temperature	-40 °C to +60 °C (-40 °F to +140 °F)
Storage Temperature	-40 °C to +60 °C (-40 °F to +140 °F)
EN50575 CPR Cable EuroClass Fire Performance	Dca

EN30373 CPR Cable Eurocidss Fire Performance	DCa
EN50575 CPR Cable EuroClass Smoke Rating	s2
EN50575 CPR Cable EuroClass Droplets Rating	d2
Fire Retardancy Test Method	UL VW1/CATVX
Smoke Index Test Method	IEC 61034
Toxicity Index Test Method	IEC 60754-2
Packaging and Weights	
Cable weight	0.07 kg/m 0.047 lb/ft

Packaging Type

0.07 kg/m | 0.047 lb/ft Reel

Regulatory Compliance/Certifications

Agency Classification

CENELEC

EN 50575 compliant, Declaration of Performance (DoP) available

Page 12 of 13



CNT-400-FR

CHINA-ROHS

ISO 9001:2015

REACH-SVHC

ROHS

UK-ROHS



Below maximum concentration value Designed, manufactured and/or distributed under this quality management system Compliant as per SVHC revision on www.andrew.com/ProductCompliance Compliant Compliant

Page 13 of 13

