PPLURGDLCLCD



Propel ULL Singlemode Cabled Module, 1x12 duplex LC Propel module on End A to 1x12 on End B, 12 fiber LSZH Patchcord, Method B Enhanced

- This component requires 3 of the 12 lanes on the Propel Panel blade
- Ultra-low loss (ULL) with Method B Enhanced polarity
- End A module can be installed from rear of panel
- Serialized QR code provides easy access to factory optical test results

Product Classification

Regional Availability	Asia Australia/New Zealand EMEA Latin America North America	
Portfolio	SYSTIMAX®	
Product Type	Fiber cabled module	
Product Brand	Propel	
Product Series	PPL	
Ordering Note	End B module is the same module as End A For lengths greater than 999 ft (304 m), orders must be in meters Maximum length is 400 meters	

General Specifications

Configuration Type	PROPEL Module to PROPEL Module
Cable Color	Yellow
Cable Type	Patch cord LSZH
Interface, front	LC/UPC
Interface Feature, front	Duplex Shuttered
Interface Color, front	Blue
Interface, rear	LC/UPC
Interface Feature, rear	Duplex Shuttered
Interface Color, rear	Blue
Module Size, end A	12 fiber
Module Size, end B	12 fiber
Module Quantity, end A	1
Module Quantity, end B	1
Polarity	Method B Enhanced (ULL)
Total Fibers, quantity	12

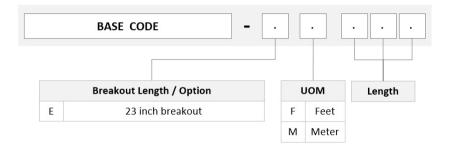
Page 1 of 6



PPLURGDLCLCD

Total Ports, quantity, front	6
Total Ports, quantity, rear	6
Dimensions	
Height	11 mm 0.433 in
Width	65 mm 2.559 in
Depth	170 mm 6.693 in
Breakout Length, end B	23 in
Cable Assembly Length Range (m)	1 – 400
Cable Assembly Length Range (ft)	2 – 999

Ordering Tree



Optical Specifications

Fiber Mode	Singlemode
Fiber Type	0S2
Insertion Loss, maximum	0.6 dB

Environmental Specifications

Qualification Standards	IEC 61753-1 TIA-568.3-D
Safety Standard	c-UL-us
Packaging and Weights	

1

Packaging quantity

Regulatory Compliance/Certifications

Agency

Classification

Page 2 of 6

©2024 CommScope, Inc. All rights reserved. CommScope and the CommScope logo are registered trademarks of CommScope and/or its affiliates in the U.S. and other countries. For additional trademark information see https://www.commscope.com/trademarks. All product names, trademarks and registered trademarks are property of their respective owners. Revised: October 10, 2024

COMMSCOPE°

PPLURGDLCLCD

CHINA-ROHS

ROHS

ามจ

UK-ROHS

Above maximum concentration value

Compliant/Exempted

Compliant/Exempted



Included Products

760245203 -N-012-MP-8G1-F20YL/E Low Smoke Zero Halogen Riser Light Duty Interconnect Cable, 12 fiber

Page 3 of 6



760245203 | N-012-MP-8G1-F20YL/E

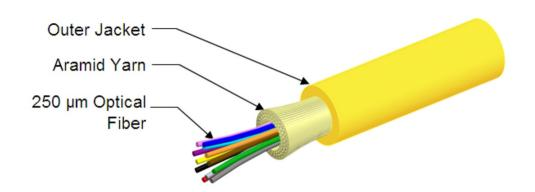


Low Smoke Zero Halogen Riser Light Duty Interconnect Cable, 12 fiber

Product Classification

Regional Availability	Asia Australia/New Zealand EMEA Latin America North America
Portfolio	CommScope®
Product Type	Fiber indoor cable
Product Series	N-MP
General Specifications	
Cable Type	MPO trunk cable
Construction Type	Non-armored
Subunit Type	Gel-free
Jacket Color	Yellow
Jacket Marking	Feet
Total Fiber Count	12
Dimensions	
Diameter Over Armor	2 mm 0.079 in

Representative Image



Page 4 of 6



760245203 | N-012-MP-8G1-F20YL/E

Mechanical Specifications

Minimum Bend Radius, loaded	38 mm 1.496 in
Minimum Bend Radius, unloaded	16 mm 0.63 in
Tensile Load, long term, maximum	33 N 7.419 lbf
Tensile Load, short term, maximum	111 N 24.954 lbf
Compression	4 N/mm 22.841 lb/in
Compression Test Method	FOTP-41 IEC 60794-1 E3
Flex	300 cycles
Flex Test Method	FOTP-104 IEC 60794-1 E6
Impact	0.74 N-m 6.55 in lb
Impact Test Method	FOTP-25 IEC 60794-1 E4
Strain	See long and short term tensile loads
Strain Test Method	FOTP-33 IEC 60794-1 E1
Twist	10 cycles
Twist Test Method	FOTP-85 IEC 60794-1 E7
Vertical Rise, maximum	500 m 1,640.42 ft
Optical Specifications	

Fiber Type

G.657.A2/B2 | G.657.A2/B2

Environmental Specifications

Installation temperature	0 °C to +60 °C (+32 °F to +140 °F)
Operating Temperature	0 °C to +70 °C (+32 °F to +158 °F)
Storage Temperature	-40 °C to +70 °C (-40 °F to +158 °F)
Cable Qualification Standards	ANSI/ICEA S-83-596 Telcordia GR-409
EN50575 CPR Cable EuroClass Fire Performance	Eca
Environmental Space	Low Smoke Zero Halogen (LSZH) Riser
Flame Test Listing	NEC OFNR-ST1 (ETL) and c(ETL)
Flame Test Method	IEC 60332-3 IEC 60754-2 IEC 61034-2 UL 1666 UL 1685
Environmental Test Specifications	

Environmental Test Specifications

Heat Age

Heat Age Test Method

0 °C to +85 °C (+32 °F to +185 °F) IEC 60794-1 F9

Page 5 of 6

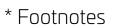


760245203 | N-012-MP-8G1-F20YL/E

Low High Bend		0 °C to +70 °C (+32 °F to +158 °F)	
Low High Bend Test	Method	FOTP-37 IEC 60794-1 E11	
Temperature Cycle		0 °C to +70 °C (+32 °F to +158 °F)	
Temperature Cycle	Test Method	FOTP-3 IEC 60794-1 F1	
Packaging an	d Weights		
Cable weight		3.7 kg/km 2.486 lb/kft	
Regulatory Co	ompliance/Certification	NS	
Agency	Classification		
CENELEC	EN 50575 compliant, Decla	ration of Performance (DoP) available	
CHINA-ROHS	Below maximum concentra	Below maximum concentration value	
ISO 9001:2015	Designed, manufactured ar	Designed, manufactured and/or distributed under this quality management system	
ROHS	Compliant		

UK-ROHS





Operating Temperature Specification applicable to non-terminated bulk fiber cable

Compliant

Page 6 of 6

